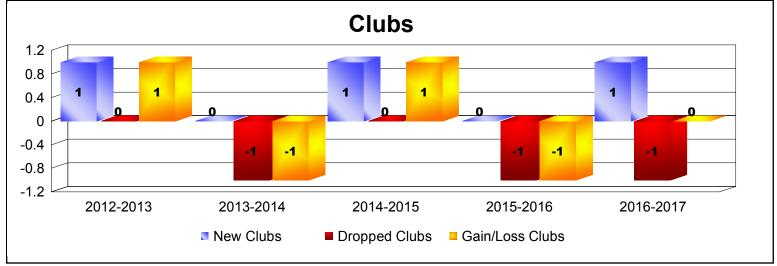
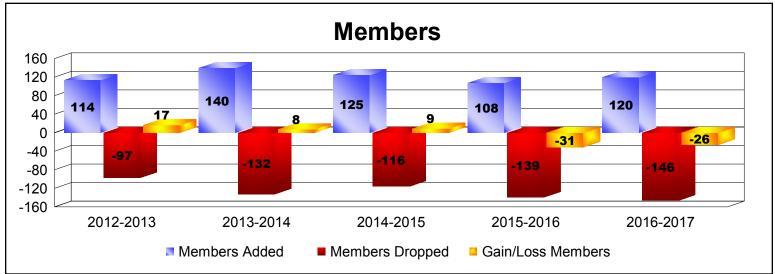
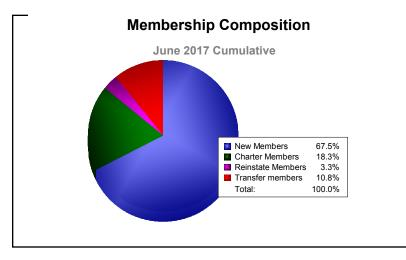
District 105 C

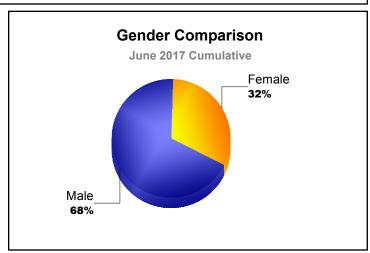
As of June 2017 Cumulative

Year	New Clubs	Dropped Clubs	Gain/ Loss Clubs	New Members	Charter Members	Reinstate Members	Transfer Members	Total Member Added	Total Members Dropped	Gain/ Loss Members
2012-2013	1	0	1	69	33	3	9	114	-97	17
2013-2014	0	-1	-1	118	6	2	14	140	-132	8
2014-2015	1	0	1	90	28	2	5	125	-116	9
2015-2016	0	-1	-1	92	3	4	9	108	-139	-31
2016-2017	1	-1	0	81	22	4	13	120	-146	-26
Average	1	-1	0	90	18	3	10	121	-126	-5









MBR0065 Page 1 of 1 7/21/2017 12:53:25PM